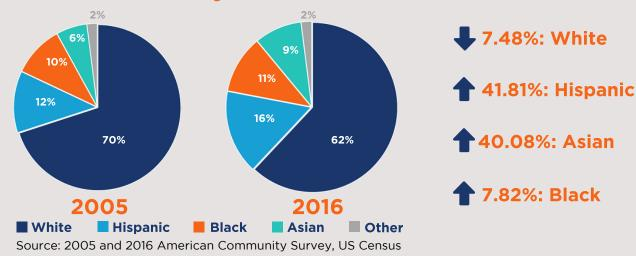
MWBE FACT SHEET

MINORITY & WOMEN BUSINESS ENTERPRISES DATA

COUNTY DEMOGRAPHIC TRENDS:

Race and Ethnicity Trends

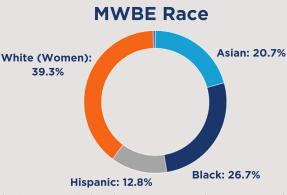


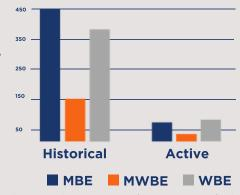
COUNTY MWBE CERTIFICATION:

Office of Minority Affairs Registrations

162
Active Registrants

977
Total in History





KEY: MBE (Minority Male Business Enterprise); MWBE (Minority Woman Business Enterprise); WBE (Women Business Enterprise)

COUNTY BUSINESS OWNERSHIP

Extraordinary Potential for Growth

	MINORITY	NON- MINORITY	BLACK	ASIAN	HISPANIC
Number of Companies	44,392	113,966	12,370	15,866	16,700
Total Sales (\$1,000)	8,398,979	76,294,072	902,690	5,860,207	1,703,792
Companies With Employees	7,185	33,089	768	4,447	2,001
Number of Paid Employees	33,492	292,585	5,004	19,334	9,455

Source: 2012 Survey of Business Owners (SBO), US Census Bureau

October 18,2018